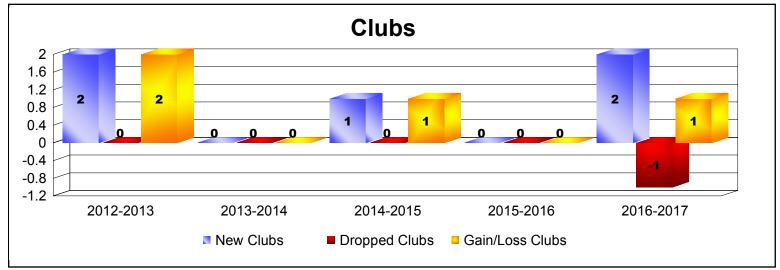
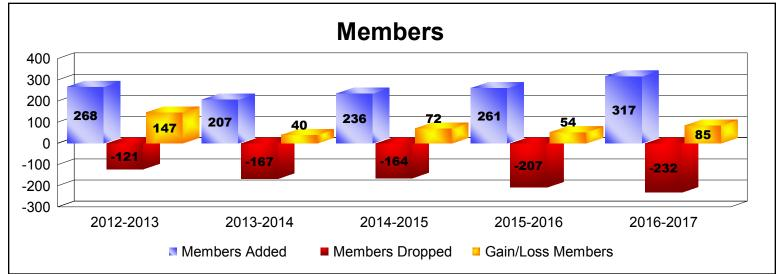
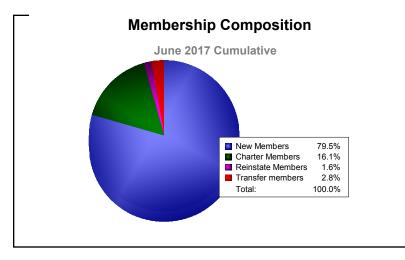
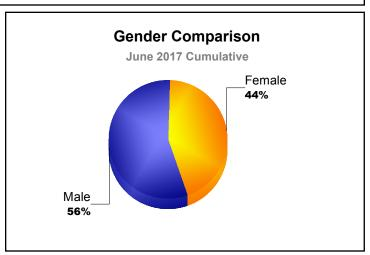
District LD 4 As of June 2017 Cumulative

Year	New Clubs	Dropped Clubs	Gain/ Loss Clubs	New Members	Charter Members	Reinstate Members	Transfer Members	Total Member Added	Total Members Dropped	Gain/ Loss Members
2012-2013	2	0	2	210	51	2	5	268	-121	147
2013-2014	0	0	0	192	1	5	9	207	-167	40
2014-2015	1	0	1	206	21	7	2	236	-164	72
2015-2016	0	0	0	242	4	6	9	261	-207	54
2016-2017	2	-1	1	252	51	5	9	317	-232	85
Average	1	0	1	220	26	5	7	258	-178	80









MBR0065 Page 1 of 1 7/21/2017 12:49:10PM